

Flush Mounted Box for VTO2000A



Features

• Material: Metal

• Size: 125mm*135mm*56mm

• Weight: 0.8 Kg

• Flush mounted box



Flush Mounted Box for VTO2000A

Installation

- a) Dig a hole on wall, its dimension is 117*128*80(mm). See Figure 1.
- b) Embed metal bracket into wall until its four peaks lean against the wall. See Figure 2.
- c) Align the device on metal bracket according to screw hole. At 2 spots fasten screws (M3×8 Cross recessed countersunk head tail machine screws--- galvanizing white), and fix device on metal bracket. See Figure 3.

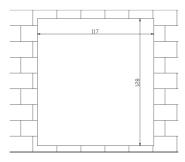


Figure 1

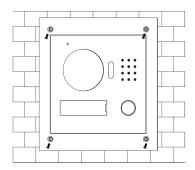


Figure 2

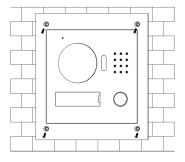


Figure 3